

QUICK START GUIDE (QSG)

SERIES: BULK 2" NPT BUNG MOUNTING INSTRUCTIONS PHONE: 877.812.7573

E-MAIL: INFO@FUSIONFLUID.COM

WEBSITE: FUSIONFLUID.COM

LINK TO HOW TO VIDEOS



DO NOT LAY MIXER ON THE SHAFT



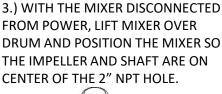
1.) REFER TO THE SHAFT **INSTALLATION QSG FOR** SHAFT INSTALLATION, THEN THE IMPELLER **INSTALLATION QSG TO** ATTACH THE IMPELLER TO

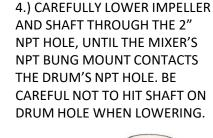


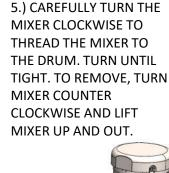
2.) REMOVE THE DRUM LID'S 2" NPT BUNG PLUG.

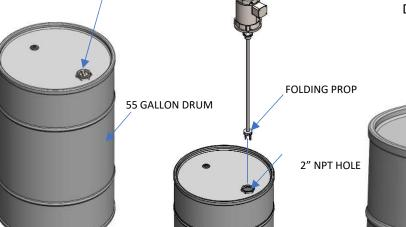
2" NPT BUNG PLUG


FROM POWER, LIFT MIXER OVER THE IMPELLER AND SHAFT ARE ON CENTER OF THE 2" NPT HOLE.


















DO NOT USE MIXERS WITH

CAUTION:

THE VISCOSITY AND SPECIFIC GRAVITY OF THE FLUID AFFECTS MIXER SIZING AND SPECIFICATIONS

DO NOT CROSS-THREAD MIXER MOUNT AND **DRUMS 2" NPT HOLE**